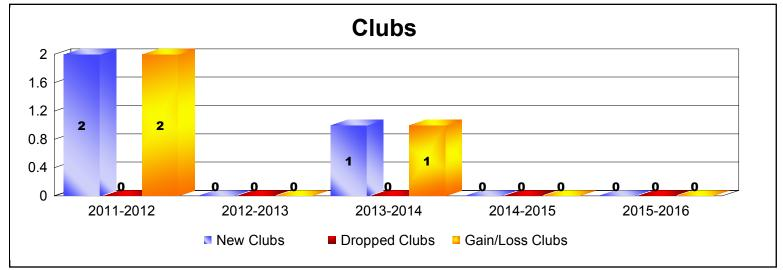
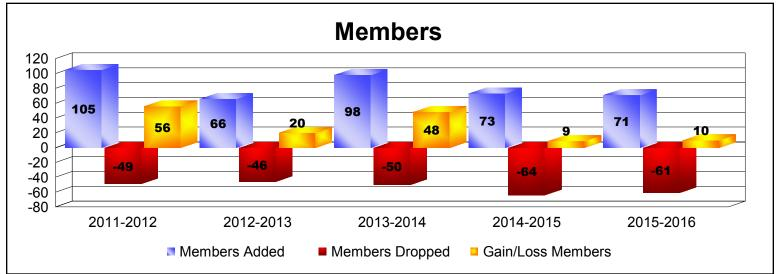
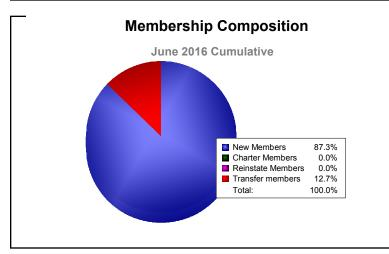
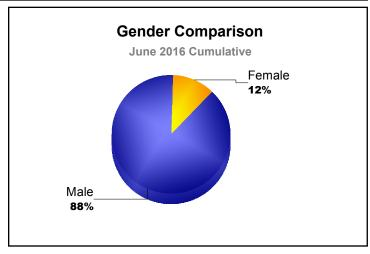
District 111BO As of June 2016 Cumulative

Year	New Clubs	Dropped Clubs	Gain/ Loss Clubs	New Members	Charter Members	Reinstate Members	Transfer Members	Total Member Added	Total Members Dropped	Gain/ Loss Members
2011-2012	2	0	2	60	44	0	1	105	-49	56
2012-2013	0	0	0	60	0	1	5	66	-46	20
2013-2014	1	0	1	49	46	0	3	98	-50	48
2014-2015	0	0	0	67	0	2	4	73	-64	9
2015-2016	0	0	0	62	0	0	9	71	-61	10
Average	1	0	1	60	18	1	4	83	-54	29









MBR0065 Page 1 of 1 9/15/2016 10:44:13AM